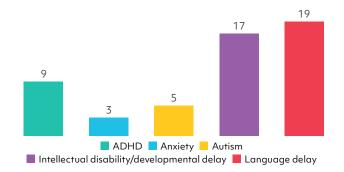
# Simons Searchlight Registry Update SETBP1

#### simons SEARCHLSGHT

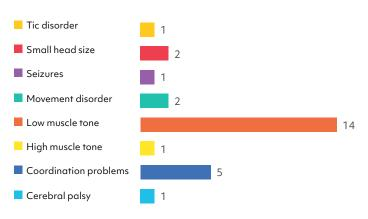
Data in these four graphs are from the medical history phone interviews collected in Simons Searchlight on 21 participants with SETBP1.

### Developmental and Behavioral Conditions





5-9

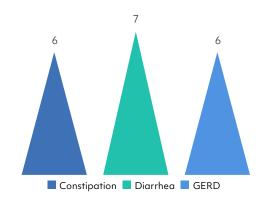


2

20-24

25+

#### **Gastrointestinal Problems**



Notes:

• Graphs show counts of individuals in each category. Individual participants may appear in more than one category if they report multiple conditions.

### How to Participate

The information in this report is made possible by the active participation of the SETBP1 community! Progress for individuals in your community with SETBP1 is shown below - log in to your <u>simonssearchlight.org</u> dashboard today to check for new surveys and tasks. Your data could hold the clues geneticists need to find answers.



## Ages in Years

8

6

10-14

15-19

July, 2022

5

0-4